

QUICKFRY™ SERIES GAS BATTERIED FRYERS2VHG50F, 3VHG50F, 4VHG50F

With KleenScreen PLUS® Built-in Filtering System



2VHG50CF









SPECIFIER STATEMENT

Built-in filter system, Vulcan Model No. (# of fryers, 2, 3, 4) VHG50 (control type A, D or C) F (add suffix-F to fryer battery Model No., i.e. 2VHG50DF). Filter system accommodates maximum of four cabinets. Filter vessel constructed of 16-gauge stainless steel. Filter pan weighs 17 lbs. 1/3 H.P. motor/pump circulates hot frying compound at the rate of 8 gallons per minute (60 Hz), activated by a one touch push button switch. System provided standard with stainless steel mesh filter screen. Optional micro-filtration conversion kit (CONVKIT-4) filter out particulate down to 0.5 microns. Dry fire prevention safety sequence comes standard on all VHG50 models. Standard equipment comes on adjustable casters, has a tank brush and clean-out rod. Hands free oil return line connection. Drain valve interlock switch turns fryer's burners off when drain valve is opened. Requires 120 volt, 50/60 Hz, 1 phase power supply. Also available in 240 volt, 50/60 Hz, 1 phase power supply.

CSA design certified. NSF listed.



Project		
AIA #	SIS#	
Item #	Quantity	C.S.I. Section 114000

MODELS

VHG50AF:	Solid state knob control with digital character display
	behind the access panel. Accurate temperature control
	150-390°F (66-199°C). Electronic ignition. Digital
	temperatures: Fahrenheit or Celsius. Three melt modes.

- □ VHG50DF: Accurate temperature control 150-390°F (66-199°C) with digital display. Cook with compensating time or actual time. Electronic ignition. Digital temperatures: Fahrenheit or Celsius. Three melt modes. Two countdown timers. Auto and manual boil-out mode.
- □ VHG50CF: Programmable computer controls with digital character display. 18 menu timers display product name and cook times. Optional single, dual and triple lane. Offline programming of menu items uploaded through USB interface, software included. Menu can also be downloaded from control onto USB. Accurate temperature control 150-390°F (66-199°C) with digital display. Cook with compensating time or actual time. Electronic ignition. Digital temperatures: Fahrenheit or Celsius. Three melt modes. Auto and manual boil-out mode.

STANDARD FEATURES

- Stainless steel cabinet and fry tank; Includes 10-year limited tank warranty
- Drain valve interlock switch (turns off gas burners automatically when draining oil)
- 1¼" full port ball type drain valve
- 6" adjustable casters (locking and non-locking)
- Twin fry baskets with plastic coated handles
- Input rate is 75,000 BTU/hr. for natural gas and 70,000 BTU/hr. for propane
- Hi-limit shut-off
- · Electronic matchless ignition
- Tank brush and clean-out rod
- Dry fire prevention safety sequence
- 120 volts, 50/60 Hz, 1 phase (NEMA 5-15P)
 240 volts, 50/60 Hz, 1 phase (IEC320 C14)
- One touch push button switch to engage pump and motor
- 16 gauge stainless steel filter pan; 65 lbs. frying compound capacity
- Stainless steel filter mesh screen filters from 2 sides; filter area = 330 square inches
- ½ H.P. motor and pump circulates frying compound at a rate of 8.0 gallons per minute (60 Hz)
- 4' high temperature discard hose (2VHG50F only)
- 6' high temperature discard hose
- One year limited parts and labor warranty
 Accessories and options on next page

Approved by	Date	Approved by	Date



With KleenScreen PLUS® Built-in Filtering System

TYPE OF GAS

Specify type of gas when ordering:

□ Natural Gas

□ Propane Gas

ALTITUDE

Specify altitude when ordering:

- ☐ Specify **Natural** above 2,000 ft.
- ☐ Specify **Propane** above 5,000 ft.

ACCESSORIES (PACKAGED AND SOLD SEPARATELY)

70	

□ 11/4QDH-4FT

11/4" x 4' Flexible gas hose with quick disconnect



☐ COVER-TANKVHG50

Stainless steel tank cover, doubles as a work surface top



□ BASKETS-TWINRD

Twin baskets for 50lb fryers



☐ BASKETS-TRI50

Tri baskets for 50lb fryers



□ VBASKET-SINGLE

Single large basket with handles



☐ VSPGUARD-VHG50

10" high stainless steel removable splash guard



□ VHG50CRUMB-SCREEN

Crumb screen mesh with handles

Image N/A

☐ CONNECT-KITVHG50

Connecting kit for securing 2 or more fryers together or with a Frymate™.

Includes grease strip and connecting hardware



☐ CONVKIT-4

Micro-filtration conversion kit filters particles down to .5 microns. Contains 3

filter envelopes, stainless steel mesh insert and clip



☐ REFILLKIT-4

Micro-filtration fabric filter envelopes refill (6-pack)



☐ FRYMATE-VX21S

Add-on dump station



☐ FRYMATE-VX15

Add-on dump station

OPTIONS

- ☐ Rear oil reclamation discard connection (factory installed)
- ☐ Second year extended limited parts and labor warranty

As continued product improvement is a policy of Vulcan, specifications are subject to change without notice.



② QUICKFRY™ SERIES GAS BATTERIED FRYERS 2VHG50F With KleenScreen PLUS® Built-in Filtering System

2VHG50F 31¹/₄" [794] 65" [1651]

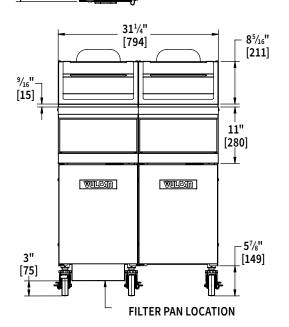
INSTALLATION INSTRUCTIONS

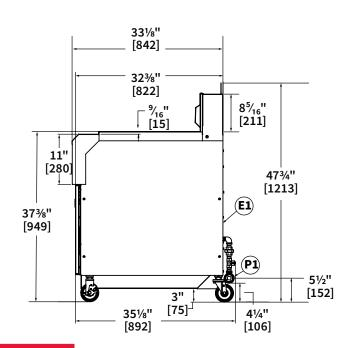
- 1. A combination valve with pressure regulator is provided with this unit.
 - Natural Gas
 Operating pressure 3.5" W.C.
 Recommended supply pressure 7-9" W.C.
 Not to exceed 14" W.C. (1/2 PSI)
 - Propane Gas
 Operating pressure 10.0" W.C.
 Recommended supply pressure 11-12" W.C.

 Not to exceed 14" W.C. (1/2 PSI)
- An adequate ventilation system is required for Commercial Cooking Equipment. Information may be obtained by writing to the National Fire Protection Association, Batterymarch Park, Quincy, MA 02269. When writing refer to NFPA No. 96.
- 3. All models require a 6" (152 mm) clearance at both sides and rear adjacent to combustible construction.
- 4. All models require a 16" (407 mm) minimum clearance to adjacent open top burner units.
- 5. This appliance is manufactured for commercial installation only and is not intended for home use.

SERVICE CONNECTIONS:

- **P1** 11/4" NPT-F rear gas connection.
- (E) NEMA 5-15P 120 volt cord & plug supplied with fryers (120 volts only). IEC320 C14 receptacle (120/240 volts).





Individual Fryer Specifications

Model	Frying Area	Oil Depth	Oil Capacity	BTU's
VHG50	13¾" x 14½"	4½"	50 lbs.	75,000 - Natural Gas 70,000 - Propane

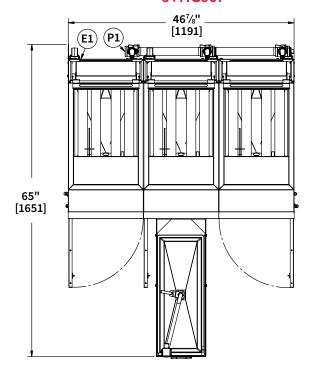
$(\mathbf{\Sigma})$	CAD	and/or	Revit	Files	Available

Model	Production lbs./hr. per tank	Filter Pan Capacity	Filter Area Stainless Steel Fabric Envelope	Motor	Pump	Electric Power	Electric Amps
2VHG50F	69 lbs.	65 lbs.	330 sq. in	1725 RPM 1425 RPM	8 Gal/Min 6 Gal/Min	120V 50/60Hz 1Ph 240V 50/60Hz 1Ph	7.2A 3.7A



3VHG50F With KleenScreen PLUS® Built-in Filtering System

3VHG50F

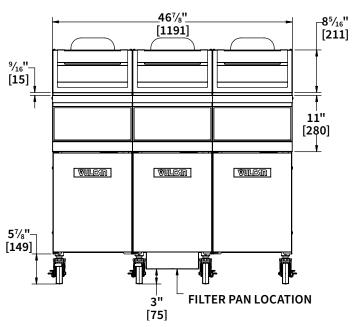


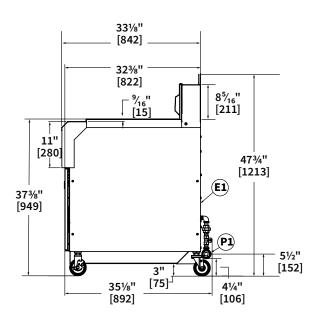
INSTALLATION INSTRUCTIONS

- 1. A combination valve with pressure regulator is provided with this unit.
 - Natural Gas
 - Operating pressure 3.5" W.C. Recommended supply pressure 7-9" W.C. Not to exceed 14" W.C. (1/2 PSI)
 - Propane Gas Operating pressure - 10.0" W.C. Recommended supply pressure 11-12" W.C. Not to exceed 14" W.C. (1/2 PSI)
- 2. An adequate ventilation system is required for Commercial Cooking Equipment. Information may be obtained by writing to the National Fire Protection Association, Batterymarch Park, Quincy, MA 02269. When writing refer to NFPA No. 96.
- 3. All models require a 6" (152 mm) clearance at both sides and rear adjacent to combustible construction.
- 4. All models require a 16" (407 mm) minimum clearance to adjacent open top burner units.
- This appliance is manufactured for commercial installation only and is not intended for home use.

SERVICE CONNECTIONS:

- (P1) 11/4" NPT-F rear gas connection.
- ED NEMA 5-15P 120 volt cord & plug supplied with fryers (120 volts only). IEC320 C14 receptacle (120/240 volts).





Individual Fryer Specifications

Model	Frying Area	Oil Depth	Oil Capacity	BTU's
VHG50	13%" x 14%"	4½"	50 lbs.	75,000 - Natural Gas 70,000 - Propane

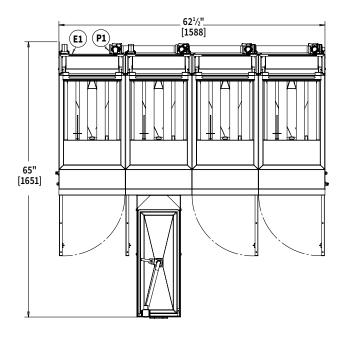
CAD and/or Revit Files Available		CAD and/or Revit Files Available
----------------------------------	--	----------------------------------

Model	Production lbs./hr. per tank	Filter Pan Capacity	Filter Area Stainless Steel Fabric Envelope	Motor	Pump	Electric Power	Electric Amps
3VHG50F	69 lbs.	65 lbs.	330 sq. in	1725 RPM 1425 RPM	8 Gal/Min 6 Gal/Min	120V 50/60Hz 1Ph 240V 50/60Hz 1Ph	7.5A 3.8A



QUICKFRY™ SERIES GAS BATTERIED FRYERS 4VHG50F With KleenScreen PLUS® Built-in Filtering System

4VHG50F

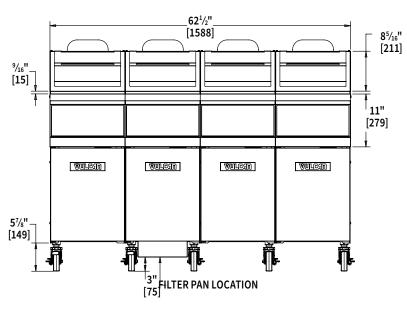


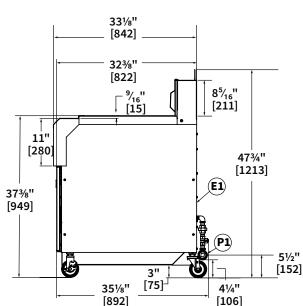
INSTALLATION INSTRUCTIONS

- 1. A combination valve with pressure regulator is provided with this unit.
 - Natural Gas
 Operating pressure 3.5" W.C.
 Recommended supply pressure 7-9" W.C.
 Not to exceed 14" W.C. (1/2 PSI)
 - Propane Gas
 Operating pressure 10.0" W.C.
 Recommended supply pressure 11-12" W.C.
 Not to exceed 14" W.C. (1/2 PSI)
- 2. An adequate ventilation system is required for Commercial Cooking Equipment. Information may be obtained by writing to the National Fire Protection Association, Batterymarch Park, Quincy, MA 02269. When writing refer to NFPA No. 96.
- 3. All models require a 6" (152 mm) clearance at both sides and rear adjacent to combustible construction.
- 4. All models require a 16" (407 mm) minimum clearance to adjacent open top burner units.
- 5. This appliance is manufactured for commercial installation only and is not intended for home use.

SERVICE CONNECTIONS:

- (P1) 11/4" NPT-F rear gas connection.
- (120 volts only). IEC320 C14 receptacle (120/240 volts).





Individual Fryer Specifications

Model	Frying Area	Oil Depth	Oil Capacity	BTU's
VHG50	13¾" x 14½"	4½"	50 lbs.	75,000 - Natural Gas 70,000 - Propane

	CAD	and/or	Revit	Files	Available	
--	-----	--------	-------	-------	-----------	--

Model	Production lbs./hr. per tank	Filter Pan Capacity	Filter Area Stainless Steel Fabric Envelope	Motor	Pump	Electric Power	Electric Amps
4VHG50F	69 lbs.	65 lbs.	330 sq. in	1725 RPM 1425 RPM	8 Gal/Min 6 Gal/Min	120V 50/60Hz 1Ph 240V 50/60Hz 1Ph	7.8A 4.0A